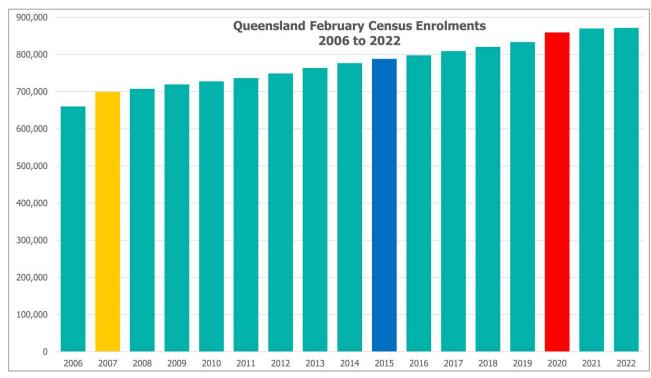
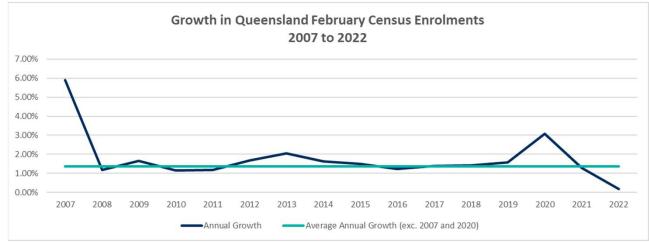
# Impact of COVID on Queensland enrolment trends

25 October 2022

### **Enrolment trends**

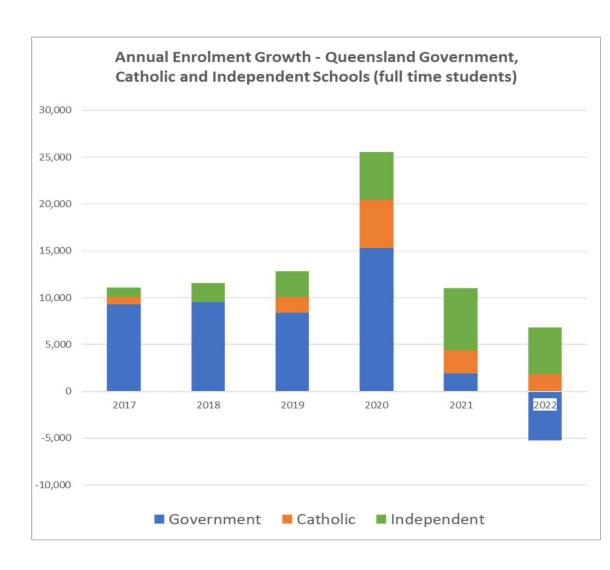
- Between 2006 and 2022, the Queensland education system has grown by more than 210,000 additional enrolments
  - Average Qld enrolment growth 1.76% per annum 2007 to 2022 or 1.37% when excluding the original PY cohort impacts in 2007 and 2020.
- 2007: Introduction of Prep Year in conjunction with a change to the starting age for students – approximately 2/3 additional cohorts
- 2015: Year seven cohort moved from primary to secondary
- 2020: WHO declared COVID pandemic and first year with full cohorts in each year level





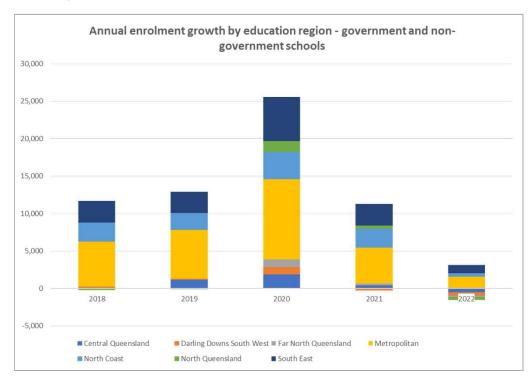
### ..and then COVID

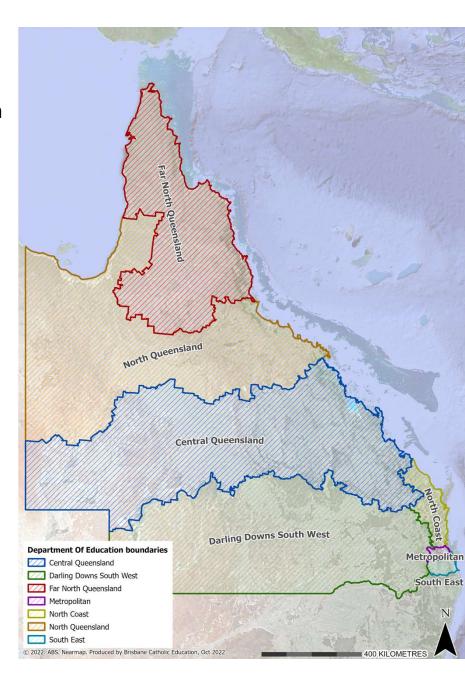
- 2020 saw high growth due to full cohorts across all year levels – did this mask the initial impacts of COVID?
- Post-2020:
  - Increased enrolment growth in Independent schools
  - Trend growth in Catholic schools although more than recently
  - Significantly reduced growth and then decline in state school enrolments



### Changes in distribution of growth

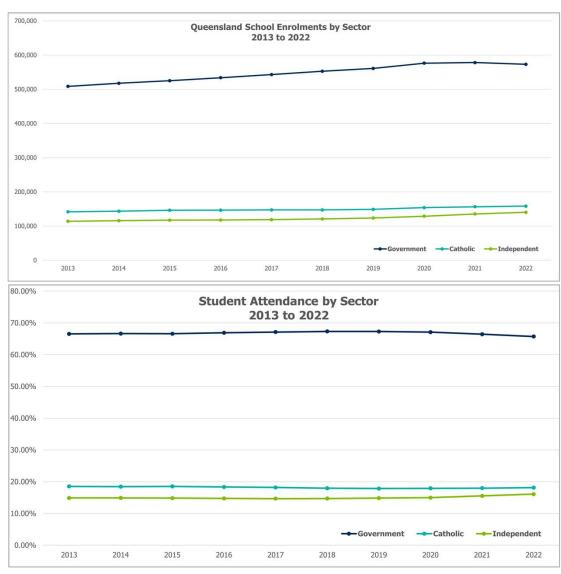
- Pre-COVID enrolment growth driven by South East, Metropolitan and North Coast regions with relatively stable enrolments elsewhere
- 2021 and 2022 saw reduced growth across all areas of Queensland
- Modest growth still occurring in major growth areas in southeast Queensland





### What is happening across the three sectors?

- Government: Enrolments were rapidly increasing until 2020 where it stabilised. Market share peaked in 2018 at 67.34% and as of 2022 is currently sitting at 65.73%.
- Catholic: Grown by more than 16,500 enrolments in the past ten years with more than 158,000 enrolments in 2022. Market share is consistently around 18%.
- Independent: Fastest growing sector with a growth rate of 23% over the past ten years. Market share has grown from 14.91% in 2013 to 16.11% in 2022.

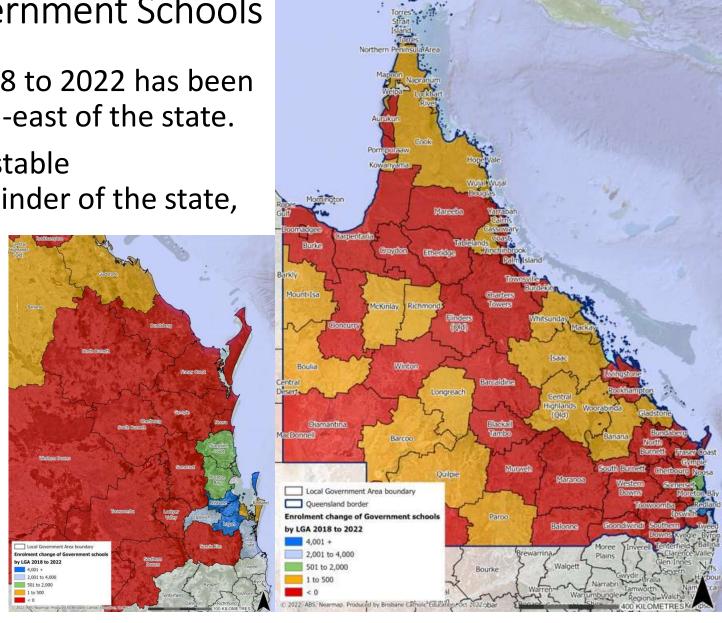


### Emerging trends – Government Schools

• Enrolment growth from 2018 to 2022 has been highly localised to the south-east of the state.

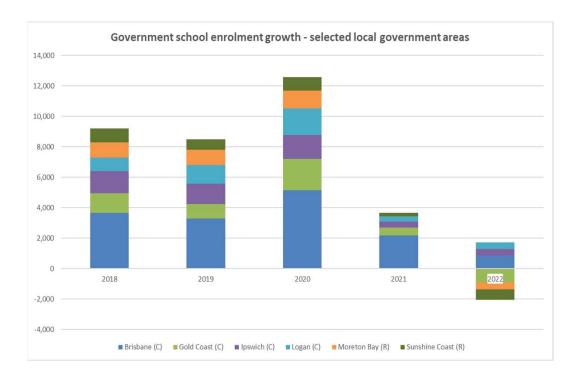
 Decline, modest growth or stable enrolments across the remainder of the state,

including major centres.



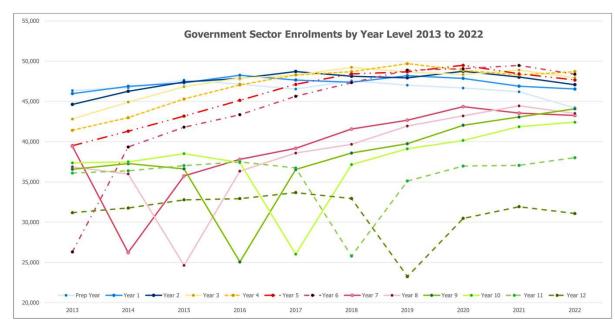
### Emerging trends – Government Schools

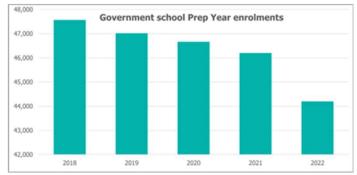
- From 2018 to 2021 key growth areas were:
  - Brisbane +10,700 (9.1%)
  - lpswich +3,300 (12.0%)
  - Logan +3,400 (9.1%)
  - Gold Coast +3,300 (5.5%)
  - Moreton Bay +2,000 (3.8%)
  - Sunshine Coast +1,900 (5.4%)
- Significantly impacted in 2022
  - Declining enrolments for Gold Coast (-900),
    Sunshine Coast (-700) and Moreton Bay (-300)
  - Reduced growth Brisbane, Ipswich and Logan
  - Inconsistent with building approvals which saw growth in 2021 and 2022 financial years

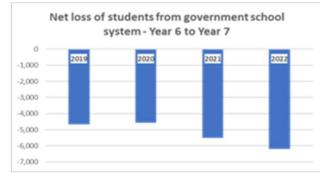


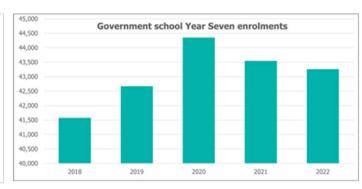
### What is happening in government schools?

- Declining Prep Year Enrolments
- Larger loss of government school enrolments between year 6 and 7
  - Linked to increase in growth in non-government schools
- Lower apparent retention rate in year levels 10-12
  - Commonly linked to improved employment conditions



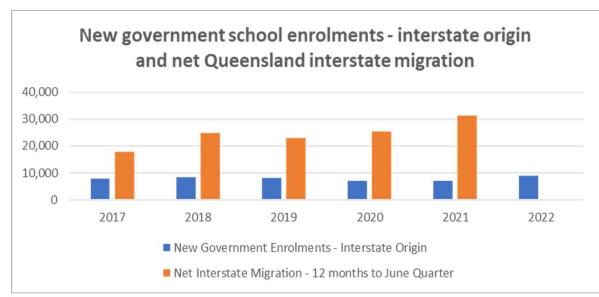


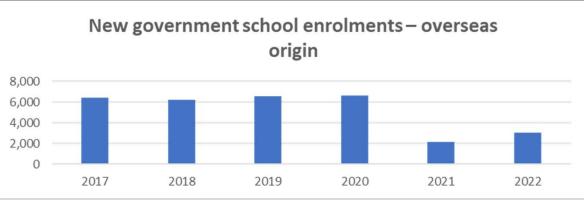




### What is happening in government schools?

- No significant increase in new interstate enrolments – despite higher migration levels at a state level
- Major reduction in international migration – showing signs of recovery





#### Source:

Department of Education enrolment data

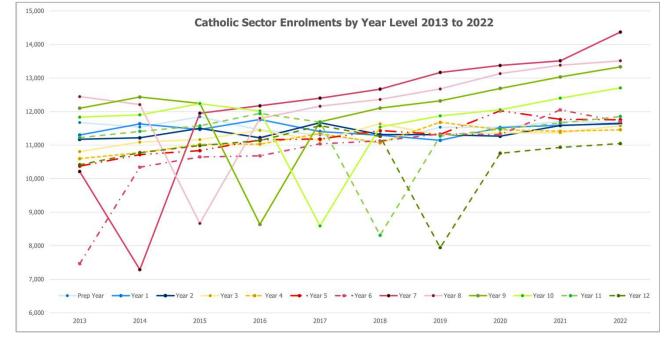
Australian Bureau of Statistics (2022), Table 2 Population Change, Components – State and Territories (Number), *National, state and territory population*.

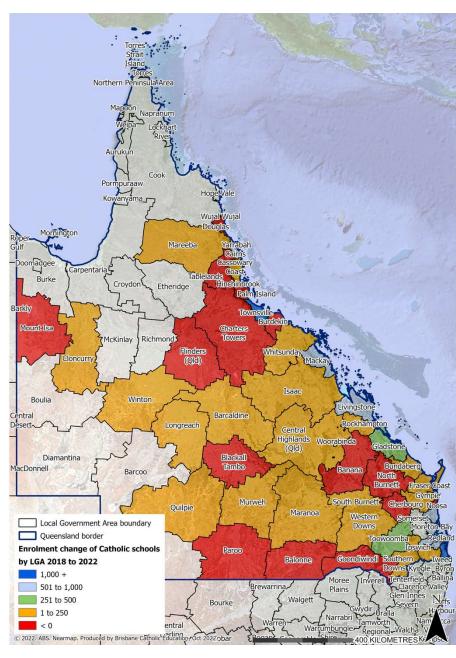
### Emerging trends – Catholic schools

• Since 2016, the year seven cohort has been the largest cohort across the Catholic sector.

2015: Year seven cohort moved to secondary

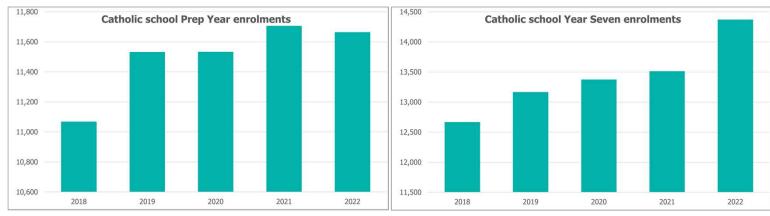
**2019:** The original Prep Year cohort finished school

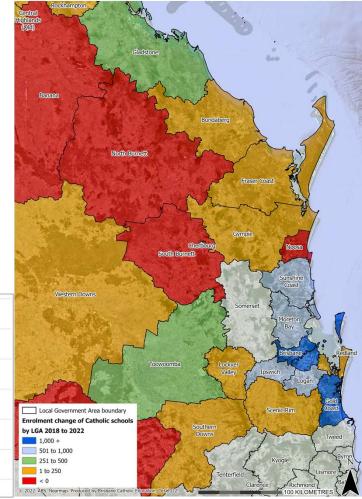




### Emerging trends – Catholic schools

- South-East Queensland enrolments are generally increasing for Catholic schools
  - Brisbane and Gold Coast local government areas have experienced the greatest increase in enrolments
  - The prep cohort experienced the greatest numbers in the past five years in 2021 with 11,706 enrolments
- The year seven cohort has experienced growth every year over the past five years



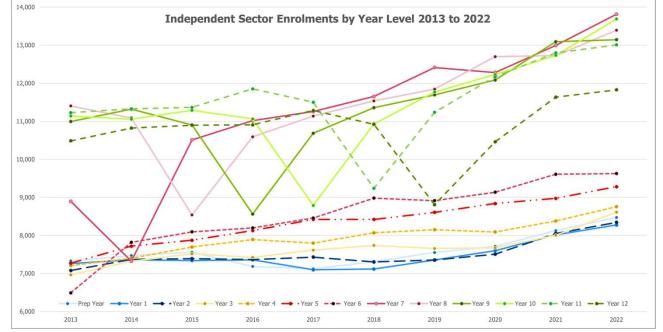


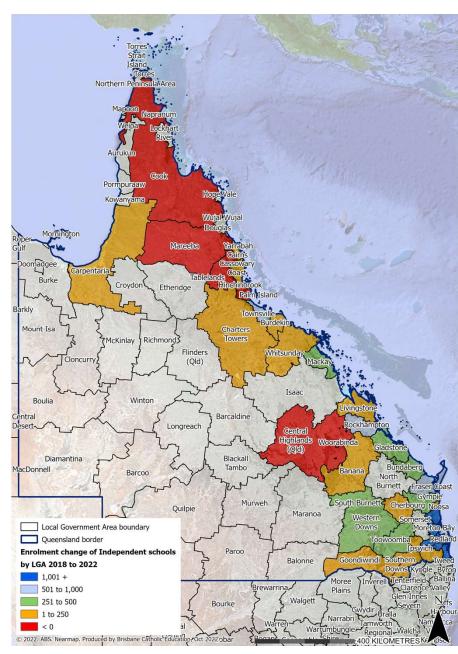
### Emerging trends – Independent schools

- The largest cohorts for independent schools are year seven to 11
- Prep to year two are the smallest cohorts

2015: Year seven cohort moved to secondary

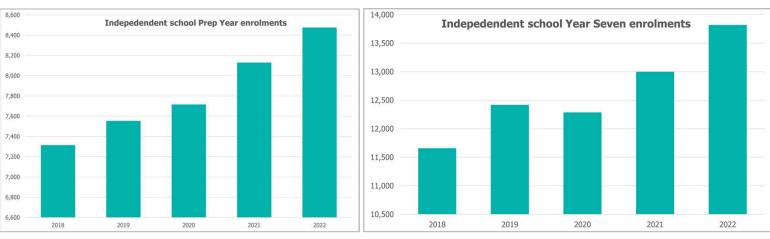
2019: The original Prep Year cohort finished school

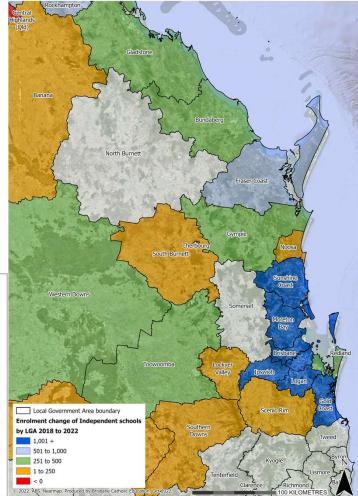




### Emerging trends – Independent schools

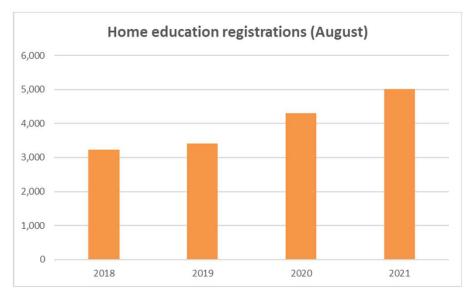
- South-East Queensland enrolments are increasing for Independent schools
  - 43% of enrolments from Independent schools in Queensland are located within the Brisbane or Gold Coast local government areas
- The prep and year seven cohort have experienced growth every year between 2018 to 2022 except 2020 where the year seven cohort experienced a slight decline

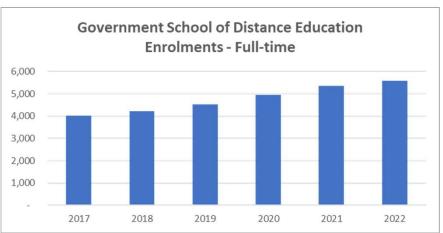




# What else is happening

- Rapidly increasing home education registrations – accelerating trend
- Increase in School of Distance Education enrolments – continuing trend





## Next 5 years

- High degree of uncertainty
- Return to historical rates of population growth?
- Can non-government sector continue to increase capacity to support this rate of growth? Impact on capital funding.
- Return to long-term trend of declining government schooling share or short term stability?

# Questions